4" Round Edge lit Slim Panel



Slim Panel Feature : EDGE LIT

- Super slim and compact design for flexible installation.
- Install directly without the housing can.
- Air tight and IC-rated.
- Damp location.
- Energy Star and ETL/cETL rated.



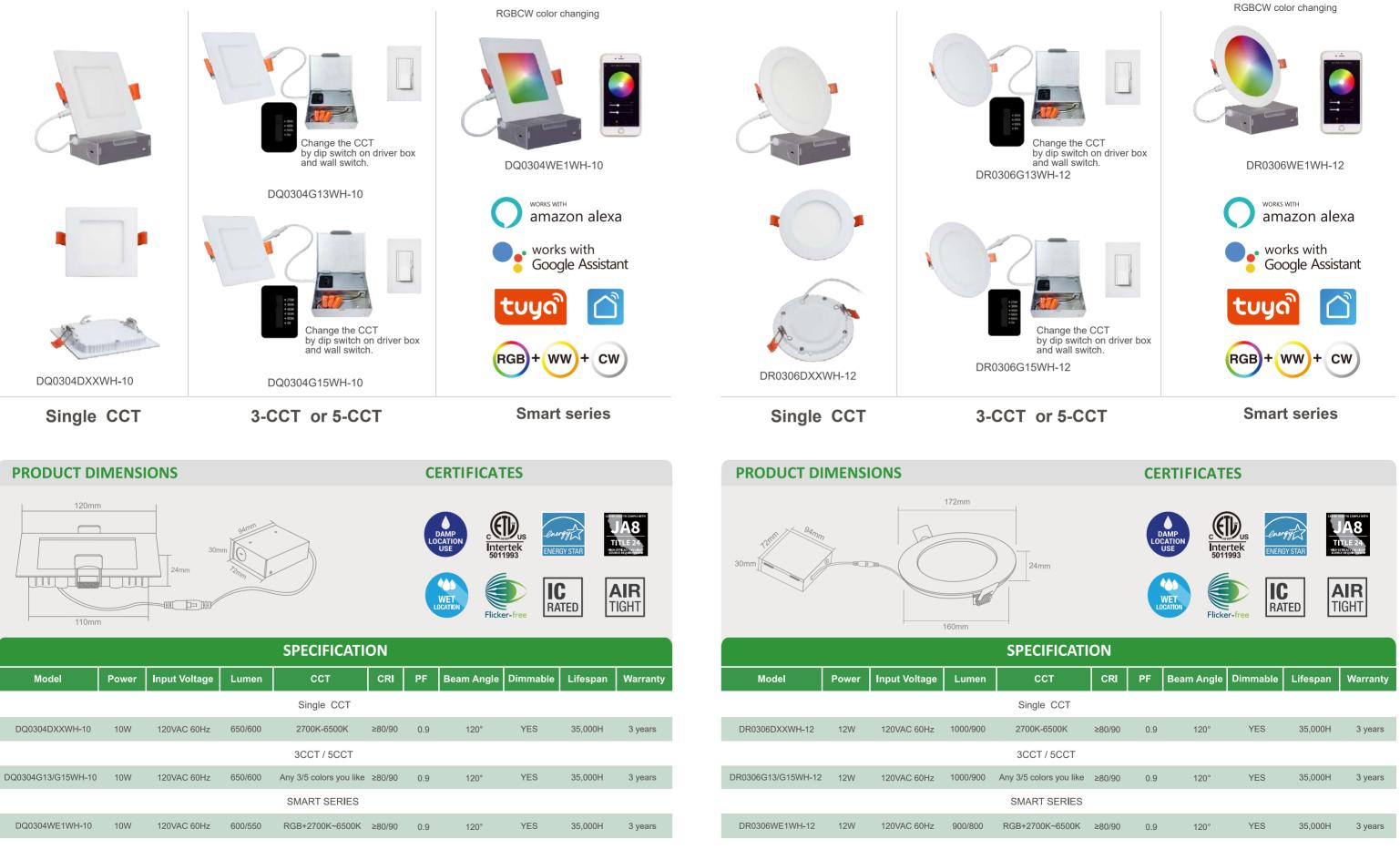




				SPECIFICA
Model	Power	Input Voltage	Lumen	сст
				Single CCT
DR0304DXXWH-10	10W	120VAC 60Hz	650/600	2700K-6500K
				3CCT / 5CCT
DR0304G13/G15WH-10	10W	120VAC 60Hz	650/600	Any 3/5 colors you lik
				SMART SERIES
DR0304WE1WH-10	10W	120VAC 60Hz	600/550	RGB+2700K~6500k

4" Square Edge lit Slim Panel

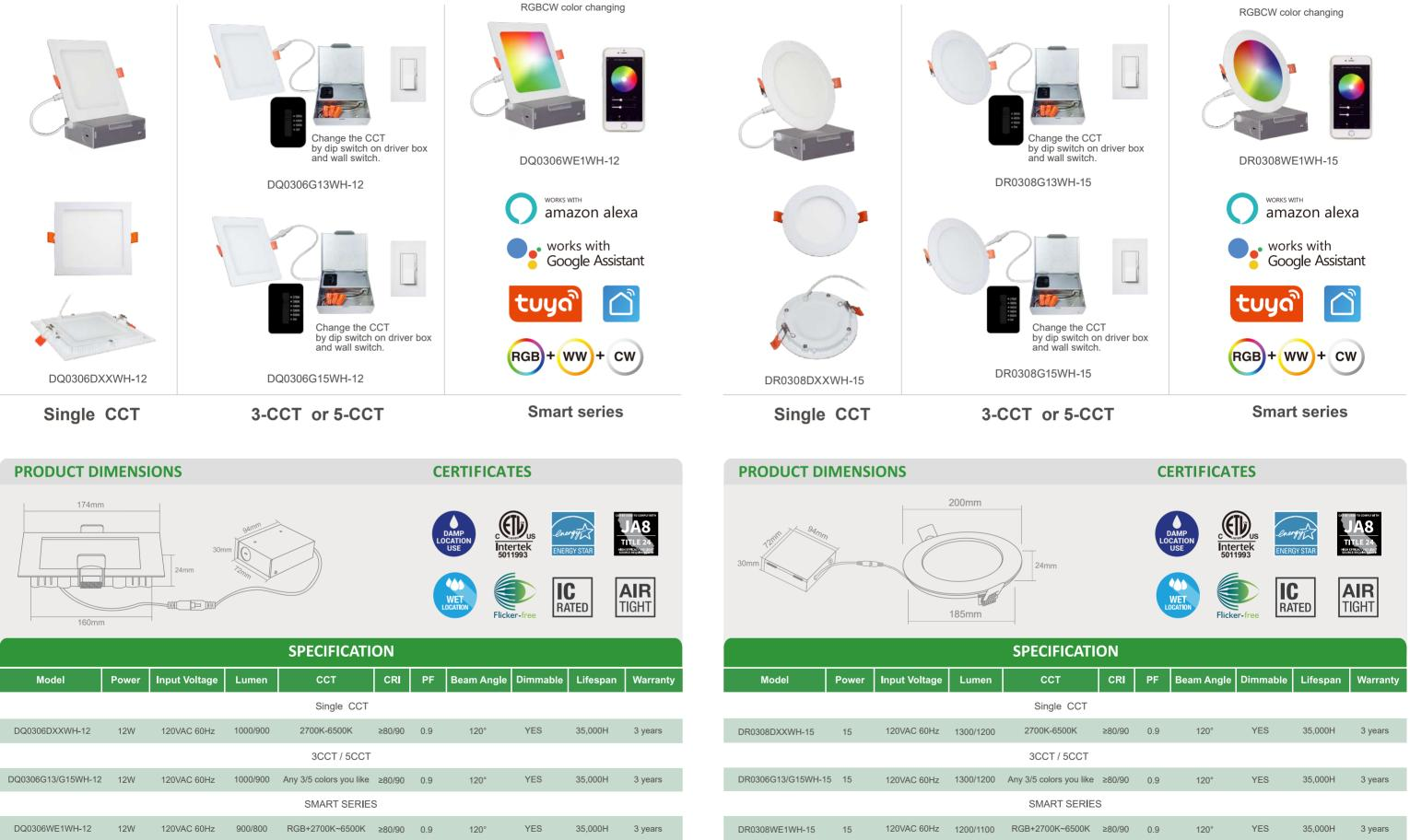
6" Round Edge lit Slim Panel



			AMP AATION USE	Pus rtek 993 ENERG	T	
			NET CATION Flicke	r-free RA		IGHT
١T	ON					
	CRI	PF	Beam Angle	Dimmable	Lifespan	Warranty
	≥80/90	0.9	120°	YES	35,000H	3 years
Г						
like	≥80/90	0.9	120°	YES	35,000H	3 years
ES						
)K	≥80/90	0.9	120°	YES	35,000H	3 years

6" Square Edge lit Slim Panel

8" Round Edge lit Slim Panel

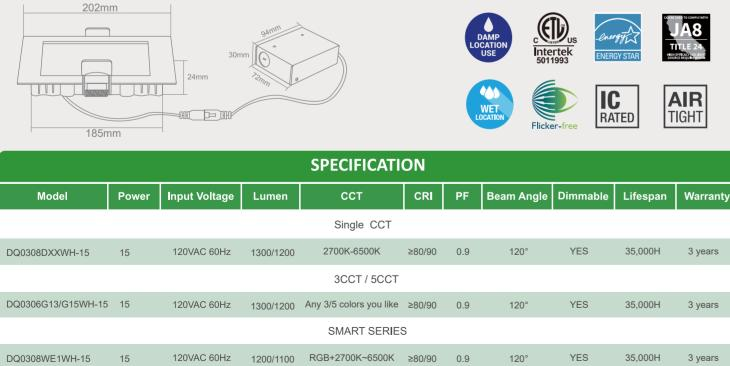




ATI	ATION										
	CRI	PF	Beam Angle	Dimmable	Lifespan	Warranty					
СТ											
K	≥80/90	0.9	120°	YES	35,000H	3 years					
СТ											
u like	≥80/90	0.9	120°	YES	35,000H	3 years					
ERIES	6										
00K	≥80/90	0.9	120°	YES	35,000H	3 years					

8" Square Edge lit Slim Panel





13



- Backlit in higher lumen efficiency
- Isolated Power Supply
- Super slim in 0.63 inches thickness
- IC-Rated Airtight

New Slim Panel Feature : BACKLIT

• Dimmable in 100-10% smooth dimming capability

4" **New** Backlit Slim Panel

BACKLIT



Warranty

3 years

3 years

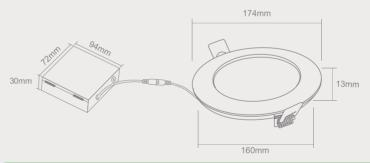
3 years

120°

YES

35,000H

PRODUCT DIMENSIONS CERTIFICATES 124mm JA8 TITLE 24 DAMP LOCATIO Intertek 11.6mm IC AIR WET TIGHT RATED Flicke **SPECIFICATION** Beam Angle Dimmable Model Input Voltage ССТ CRI PF Lifespan Power Lumen Single CCT DR1604DXXWH-08 650/600 8W 2700K-6500K 120VAC 60Hz ≥80/90 0.9 120° YES 35,000H 3CCT DR1604G13WH-08 8W 120VAC 60Hz 650/600 Any 3 colors you like ≥80/90 0.9 35,000H 120° YES 5CCT DR1604G15WH-08 8W 120VAC 60Hz 650/600 Any 5 colors you like ≥80/90 0.9



PRODUCT D	IMENS	IONS		CERTIFICATES							
				SPECIFICATI	ON						
Model	Power	Input Voltage	Lumen	сст	CRI	PF	Beam Angle	Dimmable	Lifespan	Warranty	
				Single CCT							
DR1606DXXWH-12	12W	120VAC 60Hz	1000/900	2700K-6500K	≥80/90	0.9	120°	YES	35,000H	3 years	
DR1606DXXWH-12	12W	120VAC 60Hz	1000/900	2700K-6500K 3CCT	≥80/90	0.9	120°	YES	35,000H	3 years	
DR1606DXXWH-12 DR1606G13WH-12	12W 12W	120VAC 60Hz 120VAC 60Hz	1000/900		≥80/90 ≥80/90	0.9	120° 120°	YES	35,000H 35,000H	3 years 3 years	
				3CCT					, 		

BACKLIT 16



<u>Gimbal Light</u> Feature :

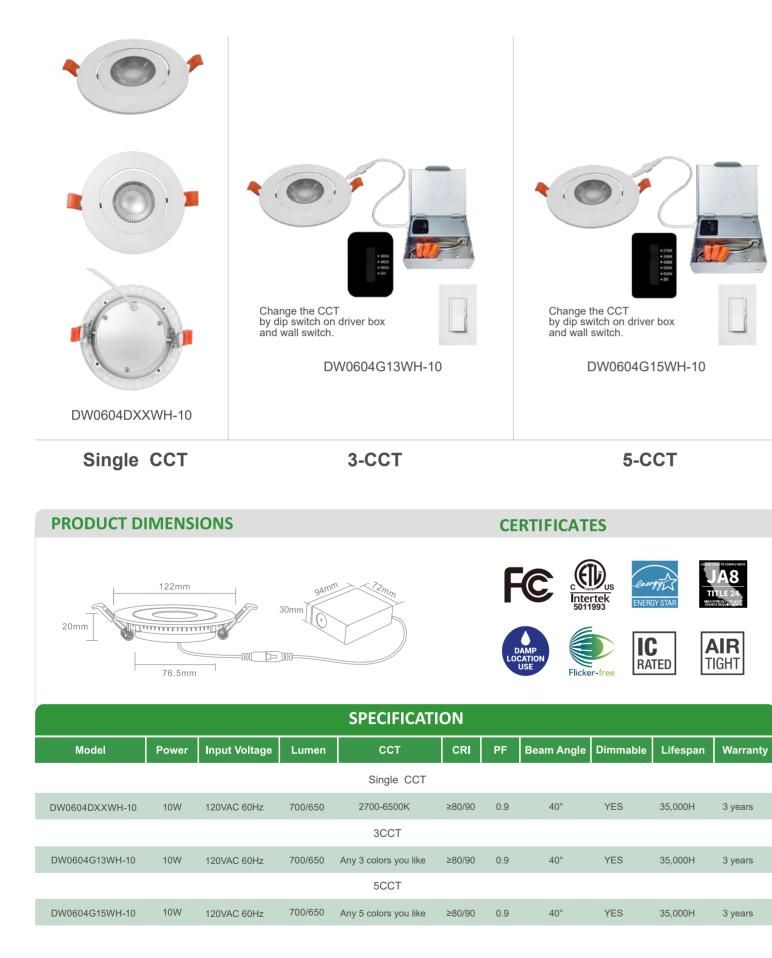
- 40 degree tilt adjustable view angle.
- Easy installation
- Damp location
- ETL/cETL rated.







Model	Power	Input Voltage	Lumen	сст	CRI	PF	Beam Angle	Dimmable	Lifespan	Warranty
				Single CCT						
DW0504DXXWH-10	10W	120VAC 60Hz	700/650	2700-6500K	≥80/90	0.9	40/360	YES	35,000H	3 years
				3CCT						
DW0504G13WH-10	10W	120VAC 60Hz	700/650	Any 3 colors you like	≥80/90	0.9	40/360	YES	35,000H	3 years
				5CCT						
DW0504G15WH-10	10W	120VAC 60Hz	700/650	Any 5 colors you like	≥80/90	0.9	40/360	YES	35,000H	3 years



· Where "XX" represent different color temperature, it can be 27,30,40 and 50.



Retrofit Downlight Feature :

- Need the housing can.
- Easy installation with E26 screw.
- Bring sunlight indoor.
- ETL/cETL rated.



i (%)

2





• Compatible with most of dimmers.







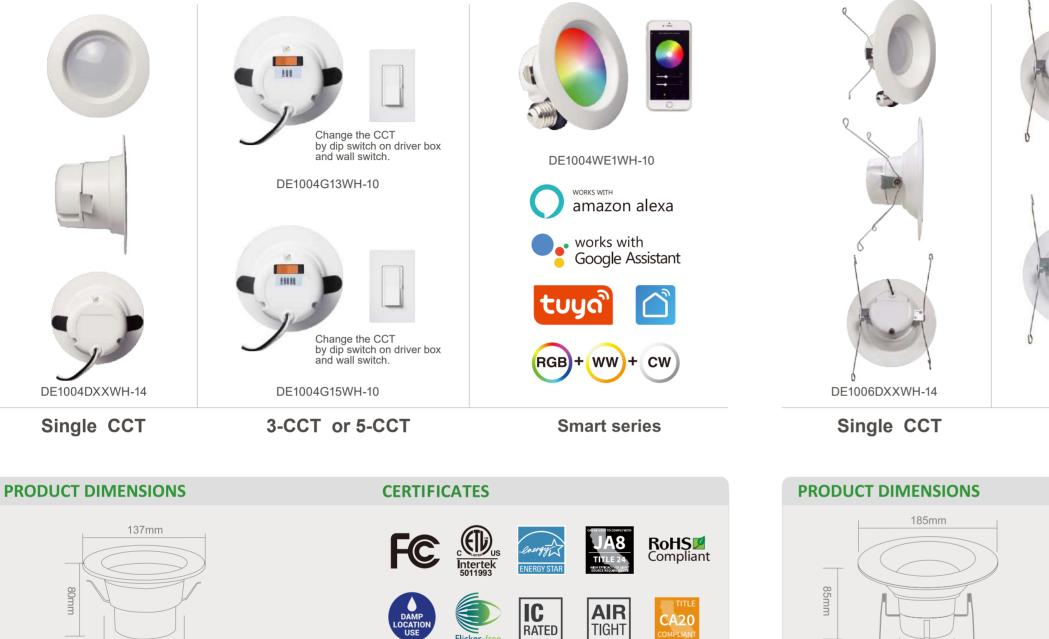


GROUP CONTROL





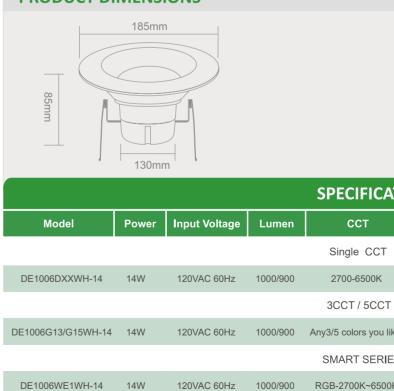
4" Retrofit Downlight



CA20


RGBCW color changing

SPECIFICATION											
Model	Power	Input Voltage	Lumen	ССТ	CRI	PF	Beam Angle	Dimmable	Lifespan	Warranty	
Single CCT											
DE1004DXXWH-10	10W	120VAC 60Hz	700/650	2700-6500K	>80/90	0.9	120°	YES	35,000H	3years	
				3CCT / 5CC1	Г						
DE1004G13/G15WH-10) 10W	120VAC 60Hz	700/650	Any3/5 colors you like	>80/90	0.9	120°	YES	35,000H	3years	
				SMART SERIE	S						
DE1004WE1WH-10	10W	120VAC 60Hz	700/650	RGB-2700K~6500K	>80/90	0.9	120°	YES	35,000H	3years	



98mm

RGBCW color changing



CATI	CATION										
	CRI	PF	Beam Angle	Dimmable	Lifespan	Warranty					
СТ											
К	>80/90	0.9	120°	YES	35,000H	3years					
СТ											
ou like	>80/90	0.9	120°	YES	35,000H	3years					
RIES											
500K	>80/90	0.9	120°	YES	35,000H	3years					

12 "Mushroom Ceiling Light



LED Ceiling Light Feature :


- Instant start, no flashing.
- Bring sunlight indoor.
- Durable and energy-saving.
- ETL/cETL rated.
















CL0114DXXWH-15

Single CCT

PRODUCT DIMENSIONS




				SPECIFIC
Model	Power	Input Voltage	Lumen	сст
				Single CC
CL0112DXXWH-15	15	120VAC 60Hz	1200/1100	2700-6500K
				3CCT / 5CC
CL0112G13/G15WH-15	15	120VAC 60Hz	1200/1100	Any3/5 colors you
				SMART SEF
CL0112WE1WH-15	15	120-277VAC 60Hz	1200/1100	RGB-2700K~650



12 " Single-belt Ceiling Light

12 "Double-Ring Ceiling Light

				RGBCW color	changing					
		Change the CCT by dip switch on d and wall switch. CL0212G13WH-15	lriver box	CL0212WE1	WH-15	BRUSHED	BLACK		Change the CC by dip switch or and wall switch. CL0312G13PT-15	T driver box
CL0212DXXWH-15		Change the CCT by dip switch on d and wall switch.	friver box	works	zon alexa s with le Assistant	CL0312DXX	XPT-15		Change the CC by dip switch or and wall switch. CL0312G15PT-15	T o driver box
0: 1 007				•						
Single CCT	3-C(CT or 5-CCT		Smart s	series	Single	ССТ	3-(CCT or 5-CC	Т
Single CCT	3-CC	CI or 5-CCI		Smart s	series	Single	ССТ	3-0	501 or 5-66	Т
PRODUCT DIMENSIO		CT or 5-CCT	CERTIF		series	Single PRODUCT DI		3-(501 or 5-66	T
		ST or 5-CCT	CERTIFI FCC		THE 22 THE 24 THE 24 TH			3-0	501 Or 5-00	
PRODUCT DIMENSIO	NS	SPECIFICATION	FC 5	ICATES	THE 22 THE 24 THE 24 TH		MENSIONS	3-0	SPECIFICATIO	сі F (
PRODUCT DIMENSIO	NS	SPECIFICATION	FCC	ICATES Expression	THE 22 THE 24 THE 24 TH		MENSIONS			сі F (
PRODUCT DIMENSIO	NS 292mm	SPECIFICATION	FCC	ICATES Expression	Visit of the second		MENSIONS 305mm		SPECIFICATIO	CI F (
PRODUCT DIMENSIO	NS 292mm	SPECIFICATION CCT C Single CCT	FCC	ICATES Expression	Visit of the second		MENSIONS 305mm	age Lumen	SPECIFICATIO	CI F (
PRODUCT DIMENSIO	NS 292mm	SPECIFICATION CCT C Single CCT	FCC 5 VERRY N RI PF Beam	ICATES Expression	ifespan	PRODUCT DI	MENSIONS 305mm	age Lumen Hz 1200/1100	SPECIFICATIO Single CCT 2700-6500K	CI F (0 0 N CRI PF
PRODUCT DIMENSIO	NS 292mm	SPECIFICATION CCT C Single CCT C 2700-6500K ≥80 3CCT / 5CCT 200 Any3/5 colors you like ≥80	FCC 5 VERRY N RI PF Beam	ICATES Expression	ifespan	PRODUCT DI	NENSIONS 305mm	age Lumen Hz 1200/1100	SPECIFICATIO CCT Single CCT 2700-6500K 3 CCT / 5CCT 4	CI CI (CN CRI PF 280/90 0.9
PRODUCT DIMENSIO B	NS 292mm	SPECIFICATION CCT C Single CCT 2700-6500K 280 3CCT / 5CCT 240 Any3/5 colors you like 280 SMART SERIES 240	FCC 5 VERATY N RI PF Beam	ICATES	Star Star Star Compliant Stars Stars	PRODUCT DI	NENSIONS 305mm	Age Lumen Hz 1200/1100 Hz 1200/1100	SPECIFICATIO Single CCT 2700-6500K	CI CI () CN CRI PF 280/90 0.9



Where "XX" represent different color temperature, it can be 27,30,40 and 50.

YES

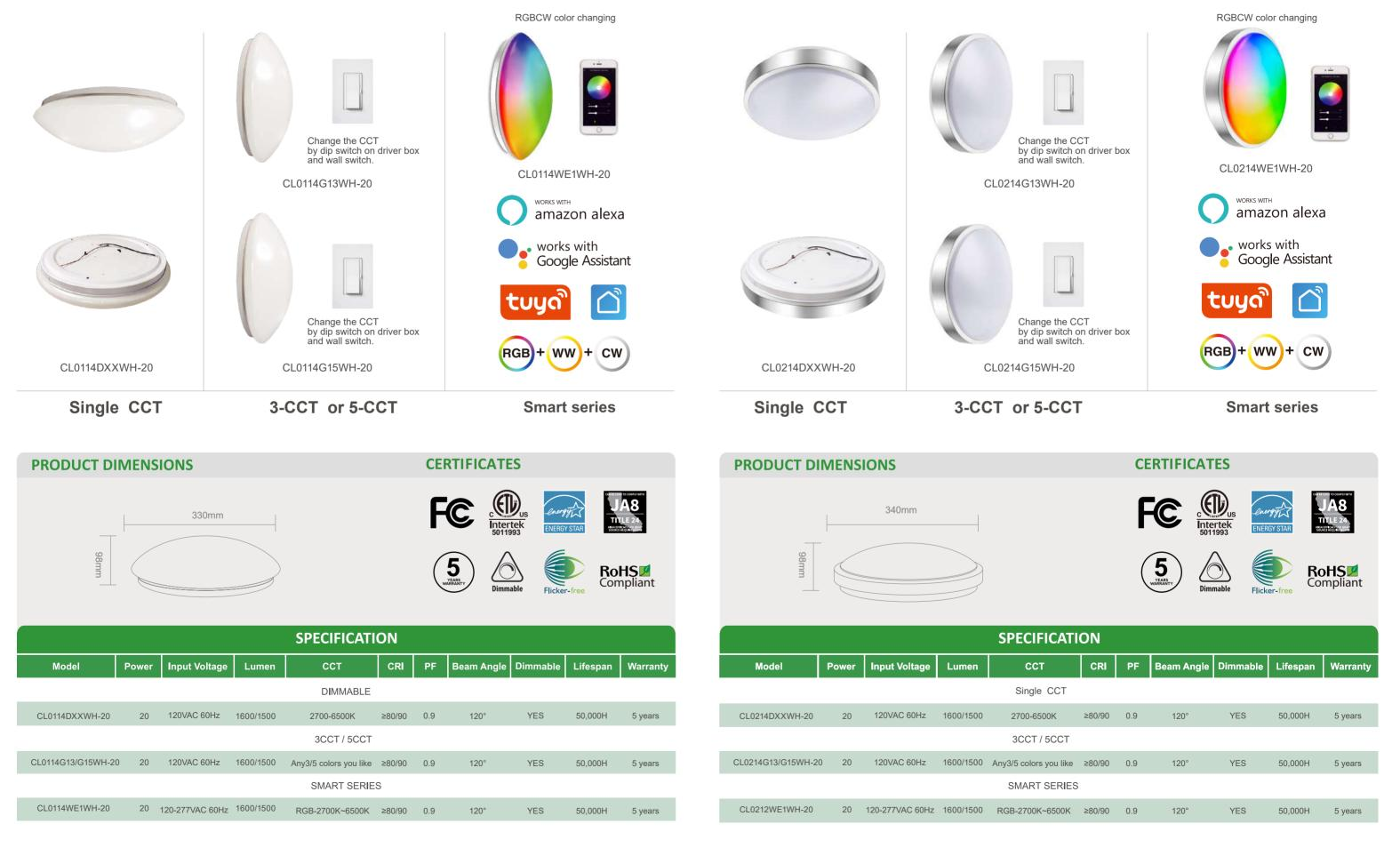
50,000H

5 years

120°

14 "Mushroom Ceiling Light

14 " Single-belt Ceiling Light

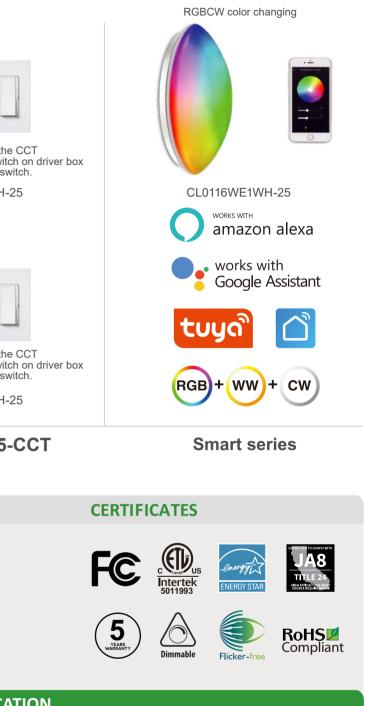




14 "Double-Ring Ceiling Light

16 "Mushroom Ceiling Light

<image/> <image/> <image/> <image/> <image/> <image/> <image/>	<image/> <text><text><text></text></text></text>	RGBCW color changing CLO314WE1PT-20 NORKS WITH CO314WE1PT-20 CO314WE1PT-20 CO314WE1	<image/>	CL0116G15WH-25	CL0116WE1WH-25 WORKS WITH amazon alexa Works with Google Assistant CL0116WE1WH-25
Single CCT	3-CCT or 5-CCT	Smart series	Single CCT	3-CCT or 5-CCT	Smart series
PRODUCT DIMENSIONS	CE	RTIFICATES	PRODUCT DIMENSIONS		CERTIFICATES
PRODUCT DIMENSIONS	F	EXTIFICATES	PRODUCT DIMENSIONS	mm	<section-header><section-header><section-header><image/><image/><image/><image/></section-header></section-header></section-header>
102mm	SPECIFICATION		110mm	SPECIFICATION	<image/>
355mm	SPECIFICATION Ditage Lumen CCT CRI PF	 Exercise Exercise<	390	SPECIFICATION tage Lumen CCT CRI	<image/>
355mm 102mm Model Power Input Vol	SPECIFICATION		3901 110mm Model Power Input Volt	SPECIFICATION tage Lumen CCT CRI Single CCT CRI	<image/>
355mm 102mm Model Power Input Vol	Image Lumen CCT CRI PF Single CCT CRI PF	<image/> <image/> <image/> <image/> <image/> <image/>	3901 110mm Model Power Input Volt	SPECIFICATION tage Lumen CCT CRI Single CCT CRI	<image/>
355mm 102 102 Model Power Input Vol CL0314DXXPT-20 20 120VAC 6	Name CCT CRI PF Single CCT Single CCT 0.9 60Hz 1600/1500 2700-6500K ≥80/90 0.9 60Hz 1600/1500 Any3/5 colors you like ≥80/90 0.9	<image/> <image/> <image/> <image/> <image/> <image/>	3901 1000 <t< td=""><td>SPECIFICATION tage Lumen CCT CRI Single CCT Single CCT Hz 2000/1800 2700-6500K ≥80/90 3CCT / 5CCT Hz 2000/1800 Any3/5 colors you like ≥80/90</td><td><image/><image/><image/><image/><image/><image/></td></t<>	SPECIFICATION tage Lumen CCT CRI Single CCT Single CCT Hz 2000/1800 2700-6500K ≥80/90 3CCT / 5CCT Hz 2000/1800 Any3/5 colors you like ≥80/90	<image/> <image/> <image/> <image/> <image/> <image/>
355mm 102 102 102 102 102 102 102 102 102 102 102 102 102 102 102 102 1120VAC 6 1120VAC 6 1120VAC 6	Image Lumen CCT CRI PF Single CCT Salva PF 60Hz 1600/1500 2700-6500K ≥80/90 0.9 3CCT / 5CCT 3CCT / 5CCT	<image/> <image/> <image/> <image/> <image/> <image/> <image/> <image/>	3901 100	SPECIFICATION tage Lumen CCT CRI Single CCT H2 2000/1800 2700-6500K ≥80/90 3CCT / 5CCT 3CCT / 5CCT 3CCT / 5CCT 3CCT / 5CCT	FREE buildensityImage: Second




<u>31</u>

16 " Single-belt Ceiling Light

16 "Double-Ring Ceiling Light

		RGBCW color changing			RGBCW color changing
	Change the CCT by dip switch on driver b and wall switch. CL0216G13WH-25	ox CL0216WE1WH-25	BRUSHED BLACK	Change the CCT by dip switch on driver and wall switch. CL0316G13PT-25	r box CL0316WE1PT-25
CL0216DXXWH-25	Change the CCT by dip switch on driver b and wall switch. CL0216G15WH-25	works with amazon alexa works with Google Assistant	CL0316DXXPT-25	Change the CCT by dip switch on driver and wall switch. CL0316G15PT-25	r box
Single CCT	3-CCT or 5-CCT	Smart series	Single CCT	3-CCT or 5-CCT	Smart series
5			5		
PRODUCT DIMENSIONS		CERTIFICATES	PRODUCT DIMENSIO		CERTIFICATES
		<section-header><section-header><section-header><complex-block><image/></complex-block></section-header></section-header></section-header>			<section-header><section-header><section-header><image/><image/><image/><image/><image/><image/><image/></section-header></section-header></section-header>
PRODUCT DIMENSIONS		FCC Enterties Enterties Formation Fo		ONS	<image/> <image/> <image/> <image/> <image/> <image/>
PRODUCT DIMENSIONS	mm	FCC Enterties Enterties Formation Fo	PRODUCT DIMENSION	O5mm	<image/>
PRODUCT DIMENSIONS	mm SPECIFICATION Itage Lumen CCT CRI		Ant Model Power	DNS 05mm SPECIFICATION Input Voltage Lumen CCT CI	<image/>
PRODUCT DIMENSIONS	mm SPECIFICATION Itage Lumen CCT CRI Single CCT 60Hz 2000/1800 2700-6500K ≥80/90 3CCT / 5CCT	FCC Subjects Subjects SubjectsImage Subjects SubjectsImage Subjects SubjectsImage Subjects SubjectsImage SubjectsPFBeam Angle SubjectsDimmableLifespanMarc0.9120°YESS0,000HSige	Ant Model Power ars CL0316DXXPT-25 25	OS OS OS OS OS OS OS OS OS OS	<image/> <image/> <image/> <image/> <image/> <image/>
PRODUCT DIMENSIONS	mm SPECIFICATION Itage Lumen CCT CRI Single CCT 60Hz 2000/1800 2700-6500К ≥80/90 3CCT / 5CCT 60Hz 2000/1800 Алу3/5 colors you like ≥80/90	FCC Subjects Subjects SubjectsImage Subjects SubjectsImage Subjects SubjectsImage Subjects SubjectsImage SubjectsPFBeam Angle SubjectsDimmableLifespanMarc0.9120°YESS0,000HSige	Ant Model Power ars CL0316DXXPT-25 25	OSmm Second	<image/> <image/> <image/> <image/> <image/> <image/>
PRODUCT DIMENSIONS 382 1000 <	mm SPECIFICATION Itage Lumen CCT CRI Single CCT 60Hz 2000/1800 2700-6500K ≥80/90 3CCT / 5CCT	FCC Solution 	Ant Model Power ars CL0316DXXPT-25 25	OS OS OS OS OS OS OS OS OS OS	FRFBeam AngleImmableLifespanWarrantyVol0.9120°YES50,000H5 years





LED Motion Sensor Ceiling Light Feature :

- Activates when motion is sensed
- Quickly and easy installation
- Energy saving and longer life time
- Modern design for indoor using
- ETL/cETL rated.



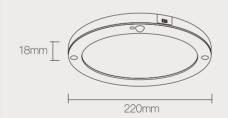


344 333


DS0108DXX08-15

Single CCT

PRODUCT DIMENSIONS



				SPECIFICA
Model	Power	Input Voltage	Lumen	сст
				Single CCT
DS0108DXX08-15	15W	120VAC 60Hz	1200	2700K-6500K
				3CCT
DS0108G1308-15	15W	120VAC 60Hz	1200	Any 3 colors you li



Smart Multicolor LED Lamp





BR3001WE1WH-10





BR4001WE1WH-15

PRODUCT DIMENSIONS





SPECIFICATION											
Model	Power	Input Voltage	Lumen	сст	CRI	PF	Beam Angle	Dimmable	Lifespan	Warranty	
SMART SERIES											
BA1901WE1WH-08	8W	120VAC60Hz	800	RGB+2700K~6500K	≥80	0.8	180°	YES	35,000H	3 years	
BA2101WE1WH-12	12W	120VAC60Hz	1100	RGB+2700K~6500K	≥80	0.8	180°	YES	35,000H	3 years	
GU1001WE1WH-05	5W	120VAC60Hz	350	RGB+2700K~6500K	≥80	0.5	40°	YES	35,000H	3 years	
BR3001WE1WH-10	10W	120VAC60Hz	800	RGB+2700K~6500K	≥80	0.8	120°	YES	35,000H	3 years	
BR4001WE1WH-15	15W	120VAC60Hz	1300	RGB+2700K~6500K	≥80	0.9	120°	YES	35,000H	3 years	
PA3001WE1WH-10	10W	120VAC60Hz	800	RGB+2700K~6500K	≥80	0.8	40°	YES	35,000H	3 years	
PA3801WE1WH-15	15W	120VAC60Hz	1300	RGB+2700K~6500K	≥80	0.9	40°	YES	35,000H	3 years	

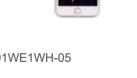




BA2101WE1WH-08







GU1001W	/E1WH-05	;	

Model	Power	Input Voltage	Lumen
BA1901WE1WH-08	8W	120VAC60Hz	800
BA2101WE1WH-12	12W	120VAC60Hz	1100
GU1001WE1WH-05	5W	120VAC60Hz	350
BR3001WE1WH-10	10W	120VAC60Hz	800









BA1901WE1WH-08

Smart Multicolor LED Bulb Feature

- Control from Anywhere.
- Works with Amazon Alexa (Echo/Dot/Tap) and Google Assistant.
- Timer & Dimming.
- Wide Usage.





101





36



CODus Intertek 3 YEARS WARRANTY DAMP LOCATIC USE RoHS WORKS WITH amazon alexa ່ tuyດ" works with Google Assistant RGB+WW+CW

Smart LED Strip



Smart LED Strip Feature :

- Waterproof and Non-waterproof for options.RGBCW control by smart APP and voice.
- Easy installation anywhere.
- Long life time.



Smart series



PRODUCT DIMENSIONS											
200mm APP CONTROL WIFI ENABLED WIFI ENABLED WIFI ENABLED											
				S	PECIFICATION	J					
Model	Power	Size	Input Voltage	Lumen	сст	CRI	PF	Beam Angle	Water-proof	Lifespan	Warranty
					SMART SERIES						
SF1205LE1TP-24	24W	5M	DC12	1000	RGB+2700K/6500K	≥80	0.9	150°	IP64	35,000H	3 years
SF1205WE1TB-24	24W	5M	DC12	1000	RGB+2700K~6500K	≥80	0.9	150°	IP20	35,000H	3 years
SF1205WE1TP-24	24W	5M	DC12	1000	RGB+2700K~6500K	≥80	0.9	150°	IP64	35,000H	3 years
SF1205LE1TB-24	24W	5M	DC12	1000	RGB+2700K/6500K	≥80	0.9	150°	IP20	35,000H	3 years





SF1205LE1TB-24

APP+Remote Control



SF1205WE1TB-24

APP Control

ADVANTAGE OF THE SMART LIGHTS

Multicolor LED Bulb

There are over 16 million color options in one Smart RGBCW LED Bulb. Every color is dimmable. You can change from Warm White, Cool White to multiple RGB colors, having fun in expanding limitless lighting possibilities for your projects.

Control from Anywhere

Turn smart bulbs on or off from anywhere with your smartphone using the Smart Life app (Compatible w/ Android & iOS). Set-up is easy and takes only a few minutes with the detailed mannual.


Voice Control Works with Amazon Alexa (Echo/Dot/Tap) and Google Assistant for voice control.

Timer & Dimming

Schedule bulbs to wake you up in the morning, to turn on when you are back and so on. Stepless dimming from 0-100% to turn bulbs into nightlight, reading light and sleep lamp etc.

Wide Usage

This bulb conforms to FCC & RoHS standards for safety and quality assurance. 8 scenes to meet your needs on ambience lighting for home, office, hotel, conference room, museum, bar, cafe, restaurants, birthday party etc.





HOW TO CHANGE THE COLOR TEMPERATURE OF THE 3/5 IN 1 LIGHTS?

CCT changeable by Dip switch and Wall switch:

1.By Dip SWITCH;

The dip switches called CCT select-able , push the switch to choose the color temperature you want.

2.Wall SWITCH;

Firstly, switch the "SW" on the dip switch, then turn on the light, it is 3000K, switch on and off again within 2 seconds, the color is changed to 4000K, switch on and off again within 2 seconds one more time, the color is changed to 5000K. If you power off the lamp longer than 6 seconds, it will keep the same CCT as previous.

It is also compatabile the dimmer, can be dimmable.

How to restore the factory settings?

Firstly,turn on the light, and off-on 8 times, then the light is in the factory setting, the CCT is 3000K.

BALLAST COMPATIBLE (UL TYPE A)

Ballast compatible Type A LED T8 retrofits of existing fluorescent fixtures utilize the existing instant start or programmed start fluorescent ballast to operate the LED T8 lamp. This approach simplifies the installation. Remove the fluorescent tube and replace it with the LED tube. No re-wiring required.

Feature:

• Can be frosted (coated with film or painted inside)or clear one

- No socket change required
- No rewiring or modifications of any kind required
- High performance
- Wide ambient temperature range: -4°F to 113°F
- NSF listed for commercial food service
- UL Listed & DLC5.0/DLC5.1 Certification

TypeA Tube Series

UL TypeA

Appearance

- F frosted by coating film
- M- frosted by painted white inside
- C clear

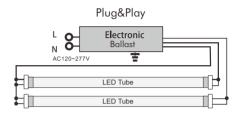


PRODUCT DIMENSIONS



SPECIFICATION

Model	Power	Voltage	Lumen	сст	CRI	PF	Beam Angle	Lifespan	Warranty	Certificate
T08A02K-XXF-18	18W	120-277V	2200LM	3000K-5000K	≥80	0.9	220°	50,000H	5 years	UL+DLC Pending
T08A02K-XXM-18	18W	120-277V	2200LM	3000K-5000K	≥80	0.9	220°	50,000H	5 years	UL+DLC Pending
T08A02K-XXC-18	18W	120-277V	2200LM	3000K-5000K	≥80	0.9	220°	50,000H	5 years	UL+DLC Pending
T08A02K-XXF-12	12W	120-277V	1600LM	3000K-5000K	≥80	0.9	220°	50,000H	5 years	UL+DLC Pending
T08A02K-XXM-12	12W	120-277V	1600LM	3000K-5000K	≥80	0.9	220°	50,000H	5 years	UL+DLC Pending
T08A02K-XXC-12	12W	120-277V	1600LM	3000K-5000K	≥80	0.9	220°	50,000H	5 years	UL+DLC Pending



CERTIGICATES



BALLAST BYPASS (UL TYPE B)

Install these tubes using the ballast bypass method. Bypassing the ballast during initial tube replacement will save you both time and money as ballasts inevitably fail over time and will require replacement. Ballasts also consume electrical power and by bypassing them you will save even more on your energy bill.

Feature:

- Can be frosted (coated with film or painted inside)or clear one
- Install without ballast and one or double end power supply
- Requires non-shunted socket at line voltage input
- High performance
- Wide ambient temperature range: -4°F to 113°F
- NSF listed for commercial food service
- UL Listed & DLC Certification

Bypass Tube Series

Bypass Tube Series

UL TypeB

Appearance

- F frosted by coating film
- M- frosted by painted white inside
- C clear

IF



PRODUCT DIMENSIONS



SPECIFICATION

Model	Power	Voltage	Lumen	сст	CRI	PF	Beam Angle	Lifespan	Warranty	Certificate
T08B02K-XXF-18	18W	120-277V	2200LM	3000K-5000K	≥80	0.9	220°	50,000H	5 years	UL+DLC Pending
T08B02K-XXM-18	18W	120-277V	2200LM	3000K-5000K	≥80	0.9	220°	50,000H	5 years	UL+DLC Pending
T08B02K-XXC-18	18W	120-277V	2200LM	3000K-5000K	≥80	0.9	220°	50,000H	5 years	UL+DLC Pending
T08B02K-XXF-12	12W	120-277V	1600LM	3000K-5000K	≥80	0.9	220°	50,000H	5 years	UL+DLC Pending
T08B02K-XXM-12	12W	120-277V	1600LM	3000K-5000K	≥80	0.9	220°	50,000H	5 years	UL+DLC Pending
T08B02K-XXC-12	12W	120-277V	1600LM	3000K-5000K	≥80	0.9	220°	50,000H	5 years	UL+DLC Pending



HYBRID SERIES - BALLAST COMPATIBLE & BYPASS (Only single end with UL certification)

The primary feature of these hybrid series LED T8 lamps is that they can initially operate directly with or without compatible fluorescent ballasts, providing a simple, low cost migration to LED. For bypassing the ballast, can work as single end power supply.

Feature

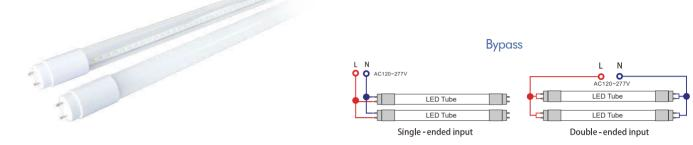
- Can be frosted (coated with film or painted inside)or clear one
- Work with the instant and programmed ballast
- Work without the ballast with single end power supply
- High performance
- Wide ambient temperature range: -4°F to 113°F
- NSF listed for commercial food service
- UL Listed & DLC Certification

Hybrid Tube Series

UL TypeA + UL TypeB (only sigle end with UL certification) But can also be direct wire at two end

Appearance

- F frosted by coating film
- M- frosted by painted white inside
- C clear

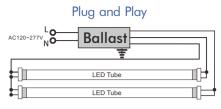


PRODUCT DIMENSIONS



SPECIFICATION

Model	Power	Voltage	Lumen	сст	CRI	PF	Beam Angle	Lifespan	Warranty	Certificate
T08A01K-XXF-18	18W	120-277V	2200LM	3000K-5000K	≥90	0.9	220°	50,000H	5 years	UL+DLC Pending
T08A01K-XXM-18	18W	120-277V	2200LM	3000K-5000K	≥90	0.9	220°	50,000H	5 years	UL+DLC Pending
T08A01K-XXC-18	18W	120-277V	2200LM	3000K-5000K	≥90	0.9	220°	50,000H	5 years	UL+DLC Pending
T08A01K-XXF-12	12W	120-277V	1600LM	3000K-5000K	≥90	0.9	220°	50,000H	5 years	UL+DLC Pending
T08A01K-XXM-12	12W	120-277V	1600LM	3000K-5000K	≥90	0.9	220°	50,000H	5 years	UL+DLC Pending
T08A01K-XXC-12	12W	120-277V	1600LM	3000K-5000K	≥90	0.9	220°	50,000H	5 years	UL+DLC Pending



CERTIGICATES



DUAL MODE - BALLAST COMPATIBLE & BYPASS (Both single end and double end power supply)

The primary feature of these dual mode series LED T8 lamps is that they can initially operate directly with or without compatible fluorescent ballasts, providing a simple, low cost migration to LED. For bypassing the ballast, can work as single or double end power supply.

Feature

- Can be frosted (coated with film or painted inside)or clear one
- Work with the instant and programmed ballast
- Work without the ballast as single or double-ended connection
- Keep original tombstones (shunted sockets)
- High performance
- Wide ambient temperature range: -4°F to 113°F
- NSF listed for commercial food service
- UL Listed & DLC Certification

Dual Mode Tube Series

UL TypeA + UL TypeB work with or without ballasts (bypass single end & double end with UL certification)

Appearance

F - frosted by coating film M- frosted by painted white inside C - clear

O O AC120~277\

PRODUCT DIMENSIONS



SPECIFICATION сст Model Power Voltage Lumen T08AB01-XXF-18 18W 120-277V 2200LM 3000K-5000K T08AB01-XXM-18 18W 120-277V 2200LM 3000K-5000K T08AB01-XXC-18 18W 120-277V 2200LM 3000K-5000K T08AB01-XXF-12 12W 120-277V 1600I M 3000K-5000K ≥80 T08AB01-XXM-12 12W 120-277V 1600LM 3000K-5000K T08AB01-XXC-12 12W 120-277V 1600LM 3000K-5000K

